

HM KD FRAMES

SLIP-ON FRAME - Adjustable Throat

SOF SERIES SPECS:

- 18 gauge A40 Galvanneal steel standard.
- Adjustable throat size: 4 1/2" 6 3/4".
- Available as knock-down only.
- Max. size available for fire rating is up to:

Single: 4'-0 x 8'-0" Pairs: 6'-0" x 7'-0"

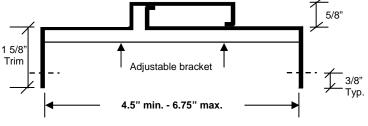
- For use with 1 3/4 (45) door steel or wood.
- Prepared for 9/32 silencers.
- Prepared with 12 gauge ASA strike reinforcement.
- Prepared with 10 gauge hinge frequency hinge reinforcements.
- Fire rating: up to 1 1/2 hours. Some restrictions do apply.
- Fire labeling: WHI, UL.
- Nail/screw holes factory prepped for installation. Installation nails or screws by others.
- Finish painting by others.
- Wood trim by others.
- Application: Residential applications: private residences, assisted living, nursing homes; & a variety of light commercial applications.
- Frame meets conditions of acceptance of CAN/ULC S104, NFPA 252, UBC 7-2 1994, CSFM 43.7, and UL 10(6) "Methods of Fire Tests of Door Assemblies" for a 90 minute rating with hose stream.

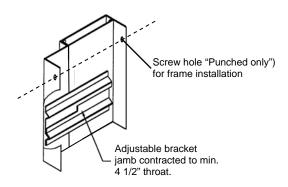
2 1/2"	1/2"	3 1/2"
Q 0	3/16" Diameter holes to accommodate up to #12 screws. 4 7/8" ASA strike prep.	_
	4 1/2" Standard weight – hinges as per NFPA 80.	
3/4"		3/4" ⅃

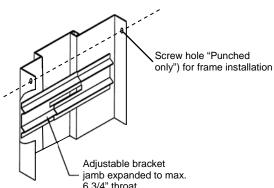
NOMINAL JAMB HEIGHT	NO. OF BRACKETS
Up to 7'-2"	3
7'-3" to 8'-0"	4
NOMINAL HEAD WIDTH	NO. OF BRACKETS
Up to 4'-0"	2
4'-1" to 6'-4"	3
6'-5" to 8'-0"	4



Please note that MDI[®] SOF frames can be fire labeled up to 90-minutes B-label.

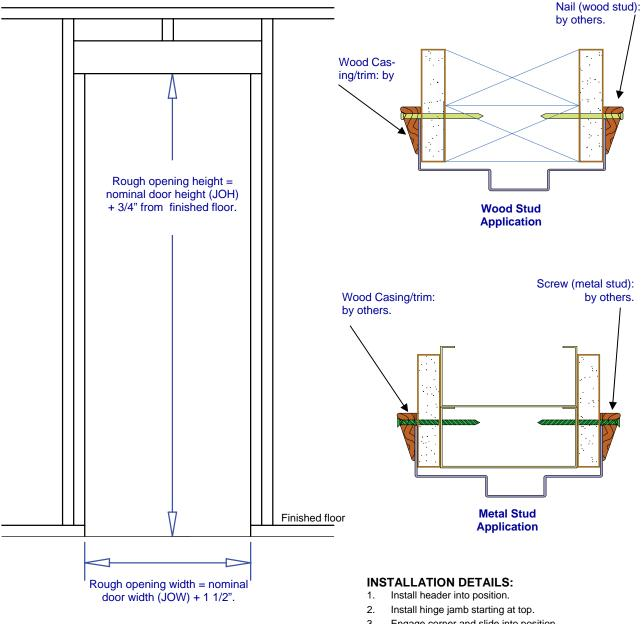








SLIP-ON FRAME - Installation



- Engage corner and slide into position.
- 4. Install strike jamb in same manner as hinge jamb.
- 5. Adjust frame for to be plumb & level.
- Secure frame to wall studs with nails/screws.

SOF provides the strength and rigidity of a commercial steel frame with an easy installation while allowing you to simply add wood trim around the perimeter for a finished decorative looked.